

Management

Fixed Income

October 2020



This summer was meant to commemorate the opening of the Olympics in Tokyo, but instead marked the reopening of economies globally. The policy backdrop remains supportive and we remain overweight fixed income sectors in the path of central bank buying.

IN THIS ISSUE

The Economy: Moving Towards the Recovery Line

Global growth sprinted forward in the third guarter but remains below its pre-COVID-19 level. Growth will not cross the recovery line until the services sector normalizes.

Policy: Changing the Game

5

6-7

3-4

Central banks and governments have added new tools to their kit. With monetary policy on "easy policy autopilot", we expect fiscal policy to drive changes in the outlook.

Fixed Income Views

We believe policy measures will address severe market dislocations and keep left tail risks in check. With a "search for liquidity" paving way for a "search for yield", we are overweight Agency mortgage-backed securities (MBS) and corporate credit.

Executive Summary

The Economy: Moving Towards the Recovery Line

- **Global growth** sprinted back in the third quarter but remains below its pre-COVID-19 level. In other words, it is not yet over the recovery line. The recovery will remain incomplete until services sector activity normalizes.
- High **unemployment** and **negative output gaps** suggest **inflation** will remain subdued. The pandemic has <u>fast-tracked</u> trends from telemedicine to e-commerce and remote working to automation that will influence the make-up of the global economy and its workforce as well as inflation dynamics. There are potential drivers of higher inflation outcomes in the years ahead but as recently discussed, <u>we are not there yet</u>.

Policy: Changing the Game

- Several **new economic policies** made their debut at central banks and governments globally in 2020, from corporate bond buying by the US Federal Reserve (Fed) to government subsidies for short-term work in the UK.
- The Fed also announced a new **average inflation targeting** framework—which cements its dovish policy stance—and evolved how it will assess labor market performance, taking into consideration racial and income disparities. We think this evolution in policymaking, with greater regard for **social issues**, will extend beyond the US.
- With central banks on "easy policy autopilot", we expect **fiscal policy** to be a key driver of changes in the macro and market outlook going forward. The cyclical environment and low rates support the case for additional fiscal spending.

Fixed Income Views

- Among **G10 rates**, we favor cross-market or curve shape views. For example, we are overweight higher and steeper yield curves in Australia relative to the low and flat European yield curve.
- We remain overweight **Agency MBS** and **corporate credit** on <u>both sides of the Atlantic</u> given the supportive policy backdrop. We believe the Fed has ample room to respond to market dislocations and keep left tail risks in check.
- As markets have progressed from a "search for liquidity" to a "search for yield", we also see value in adding exposure to high yield corporate credit.
- Within corporate credit, we are also selectively overweight issuers that are perceived to be severely or modestly exposed to COVID-19 developments given attractive risk-adjusted return potential.
- We are broadly neutral on EM assets which we believe require a healthier pace of global growth to perform.

The Economy: Moving Towards the Recovery Line

This summer was meant to mark the opening of the Olympics in Tokyo, not the **reopening of economies globally**. Following a plunge in growth in the second quarter, a relaxation of virus containment measures alongside policy support helped the global economy sprint forward in the third quarter. Global growth is expected to have grown at a more than 30% annualized pace between July and September. This would be the strongest single quarter expansion on record. But even with this remarkable bounce, global GDP will still be 4% below its end-2019 level (Chart 1). In other words, it is not yet over the recovery line.

The COVID-19 shock is unique in both its magnitude and **sector impact**. Unlike prior recessions, the services sector has been most hard hit by the downturn. The recovery will remain incomplete until the services sector normalizes. And the services sector will not normalize until we adjust to living with COVID-19. This will require many things including a widely available vaccine (that is safe and effective), improved treatments to reduce the number of severe cases and fatalities, mass testing, efficient track-and-trace systems and ongoing behavioral measures including social distancing, mask mandates and increased hygiene.

China serves as an optimistic roadmap for economies once they control virus spread. Its virus infection curve has remained flat since April, manufacturing activity recovered during the second quarter and services sector activity more-or-less normalized last month. But there are reasons this experience may not translate to other countries, at least on a similar timeline. First, China had a head start on reopening due to faster virus containment. By contrast, major developed economies are experiencing second virus waves. Second, fiscal stimulus has directly boosted its construction sector. Elsewhere, policy measures have been focused on averting recession outcomes such as business failures and job losses. Finally, its export sector has benefited from global demand for goods such as medical supplies.

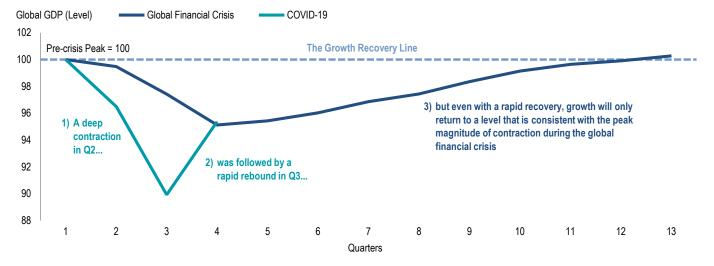


Chart 1: Global growth remains behind the recovery line even after a rapid rebound

Source: GSAM. As of September 21, 2020. Global GDP is a GDP-weighted measure based on GSAM calculations. Note: Q3 GDP Growth is based on Bloomberg consensus economic forecasts. The economic and market forecasts presented herein are for informational purposes as of the date of this presentation. There can be no assurance that the forecasts will be achieved. Please see additional disclosures at the end of this presentation.

The Economy: Moving Towards the Recovery Line (Cont.)

Looking ahead, we believe **key headwinds** to the near-term growth outlook include more stringent virus control measures, low employment growth and continued weakness in the services sector. The services sector is a large job-generator so ongoing softness will exacerbate problems of joblessness and inequality. That said, there are several **growth-supportive factors** that will cheer the recovery on. Household savings rates are high, financial conditions are accommodative owing to central bank policies (see **Policy: Changing the Game**, page 5), and housing market valuations—a key source of household wealth—remain strong.

Against this backdrop, it is difficult to foresee a rapid rise in **inflation**. When the pandemic first hit, concerns around supply disruptions generated expectations for higher inflation. Then when policymakers responded to the severe downside shock in dramatic fashion, substantial fiscal spending reinforced calls for higher inflation. But what we've observed over the last six months is that disinflationary forces have dominated. Every major economy has seen its core inflation rate decline relative to late 2019 (Chart 2).

Negative output gaps and labor market slack (Chart 3) suggest that wage growth and broader price pressures will remain subdued. In addition, the last expansion taught us that even when unemployment is low and growth is steady, inflation is not guaranteed. Current economic and labor market constraints add to structural factors that have helped to tame inflation in recent years. These include elevated youth unemployment, reduced wage bargaining power and technology advances. The pandemic has fast-tracked trends from telemedicine to e-commerce and remote working to automation. This will alter the make-up of the global economy and its workforce; jobs lost may not be the ones regained and workers losing jobs may not (yet) possess the skills required for these jobs. There are potential drivers of higher inflation outcomes in the years ahead-such as greater fiscal spending even when we move beyond the pandemic and localization of supply chains-but as recently discussed, we are not there yet.

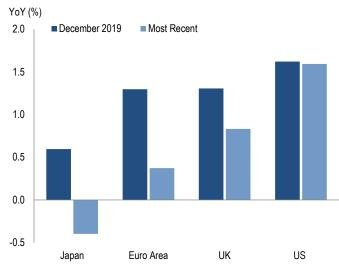
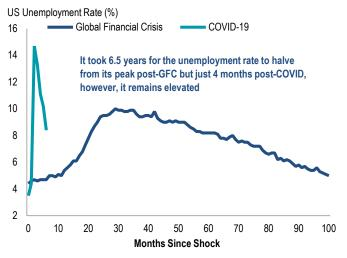


Chart 2: Moderation in core inflation

Source: GSAM, Macrobond. US inflation reflects core personal consumption expenditures. As of October 1, 2020.

Chart 3: The unemployment rate has considerable room to fall



Source: GSAM, Macrobond. As of September 2020.

Policy: Changing the Game

Whilst karate, rock climbing and skateboarding did not get to make their debut at the 2020 Olympic Games, several **new economic policies** made theirs at central banks and governments globally. The Fed launched a corporate bond buying program and the UK government funded short-term work. European Union (EU) leaders agreed to issue EU bonds to fund the region's Recovery Plan¹, while a flurry of central banks joined Team Quantitative Easing (QE) and Australia adopted yield curve control.

Advanced economy central banks were considered to be running up against limits on monetary policy in 2019, yet they managed to deliver more stimulus in a matter of months (or even weeks) than they did over several years following the global financial crisis. But with policy rates now anchored at **lower bounds**, we expect additional easing to entail expanded asset purchases and lending facilities rather than rate cuts.

In August, the Fed reinforced its dovish outlook by committing to keep policy easy until inflation is "moderately above 2 percent for some time". The central bank also adjusted how it will assess labor market performance to ensure the economy does not leave "low- and moderate-income communities" behind. Maximum employment will be viewed as a "broad-based and inclusive goal". In other words, the decision to withdraw policy support will take into consideration income and employment

disparities (Chart 4). We think this evolution in policymaking, with greater regard for **social issues**, will extend beyond the US, as policymakers seek to foster a more equitable economic recovery.

With central banks on "**easy policy autopilot**", we expect fiscal policy to be a key driver of changes in the macro and market outlook. We anticipate additional fiscal spending in the US, irrespective of the election outcome. The magnitude of spending—both in response to the COVID-19 shock and broader spending plans—will be informed by the alignment of political party incentives. In Europe, four major economies—Germany, France, Spain and Italy—will be providing continued labor market support into 2021, while the UK will replace its Job Retention Scheme with a Job Support Scheme from next month.

This new economic policy stance, involving ultra-low interest rates alongside fiscal spending has triggered a debate about the longerterm implications of this policy combination. For now, we think the cyclical environment and low rates support the case for fiscal spending. Historically high government debt alongside historically low interest rates amount to a historically average cost of debt. But as the economic recovery progresses and virus experiences diverge, we expect the policy mix to vary by economy, giving way to macro investment opportunities across interest rates and currencies (see **Fixed Income Views**, page 6).



Chart 4: The Fed's decision to normalize policy will take into account labor market inequalities²

¹ The formal parliamentary ratification of the European Recovery Plan is still pending. EU bonds will entail several (but no joint) national guarantees i.e. if one country fails to honor its guarantee, other countries would not be required to contribute more to the EU budget. ² A tight labor market at the late stage of the last expansion was characterized by a gradual reduction in racial and income disparities in the labor market.

Fixed Income Views

Rates

Given low yields and low rate volatility, we are neutral to bearish global duration. That said, government bonds can still present <u>investment potential</u> through views on cross-market rate moves or yield curve shapes. For example, we currently favor Australian versus European rates. The Australian yield curve is both higher and steeper than the European yield curve and therefore offers better carry and roll potential. In addition, the Reserve Bank of Australia (RBA) is engaged in QE which benefits front-end Australian yields. Australia's inflation process was weak before the pandemic ended its 28-year stretch of uninterrupted growth, and the outlook from here warrants additional RBA easing. Meanwhile, we see limited prospects of deeper negative rates in Europe in the near term.

Spread Sectors

The policy picture remains supportive for **Agency MBS** and **corporate credit** on <u>both sides of the Atlantic</u>, hence our overweight exposures. We are broadly neutral on **EM assets** which we believe require a healthier pace of global growth to perform.

Corporate Credit

The Fed commenced corporate bond buying in June and whilst its purchases have been underwhelming in terms of size, it has ample room to respond to market dislocations and keep left tail risks in check. The Fed owns just 0.7% of its eligible purchase universe (Chart 5). By contrast, the ECB-which expanded its QE envelope by €1.35 trillion this year—owns just over a quarter of the eligible European credit universe. Given the supportive policy backdrop, we've used recent market weakness as an opening to add exposure to US high yield corporate credit, as the sector provides an attractive spread premium relative to investment grade (Chart 6). In addition, we are selectively overweight corporate credit issuers that are severely or modestly exposed to COVID-19 developments given attractive risk-adjusted return potential. All exposures are informed by astute bottom-up security selection, with consideration of underlying credit fundamentals. Importantly, we have exposure to issuers that we consider to have sufficient cash flow to withstand a challenging economic environment through early 2022.

Agency MBS

The Fed has added \$1.1 trillion of Agency MBS to its balance sheet over an incredibly short period of time, accumulating over \$600 billion in March and April alone. This demonstrates its steadfast resolve to calm market stress and support the sector. In the coming months, we believe the sector will benefit from both demand and supply tailwinds, with bank and Fed buying accompanied by a reduction in new mortgage supply through to the first quarter of 2021.

Chart 5: The Fed has ample room to expand its corporate purchases if needed



Chart 6: US high yield provides an attractive spread premium relative to investment grade



Ratio of US High Yield Spreads Relative to US Investment Grade

Fixed Income Views (Cont.)

Currencies

We are bearish on the US dollar and see a case for mediumterm weakness given negative real interest rates (reinforced by the Fed's dovish stance), high valuations and potential for an unwind of overweight positions among foreign investors and reserve managers. A recovering global economy can also weigh on the dollar. Elsewhere, we favor emerging market (EM) currencies that provide carry from economies that run a current account surplus such as the Chinese yuan, Korean won and Singapore dollar. We also have overweight exposure to the Mexican peso and South African rand given attractive valuations and carry. We are also overweight the Japanese yen—a perceived safe-haven currency—given potential for near-term political volatility surrounding Brexit negotiations and the US election.

Dynamic Hedging

To seek to ensure our fixed income portfolios are **balanced** and **resilient** when faced with risk-off market episodes, we have typically hedged our corporate credit exposures with rates. With rates at low levels, their efficacy as a hedge is somewhat blunted. In recognition of this, we have diversified our hedge to include a basket of currencies that exhibit a negative correlation with credit, similar to rates. In addition, we dynamically adjust our hedge based on market conditions.

DISCLOSURES

The views expressed herein are as of October 6, 2020 and subject to change in the future. Individual portfolio management teams for GSAM may have views and opinions and/or make investment decisions that, in certain instances, may not always be consistent with the views and opinions expressed herein.

Views and opinions expressed are for informational purposes only and do not constitute a recommendation by GSAM to buy, sell, or hold any security, they should not be construed as investment advice.

This information discusses general market activity, industry or sector trends, or other broad-based economic, market or political conditions and should not be construed as research or investment advice. This material has been prepared by GSAM and is not financial research nor a product of Goldman Sachs Global Investment Research (GIR). It was not prepared in compliance with applicable provisions of law designed to promote the independence of financial analysis and is not subject to a prohibition on trading following the distribution of financial research. The views and opinions expressed may differ from those of Goldman Sachs Global Investment Research or other departments or divisions of Goldman Sachs and its affiliates. Investors are urged to consult with their financial advisors before buying or selling any securities. This information may not be current and GSAM has no obligation to provide any updates or changes.

Any reference to a specific company or security does not constitute a recommendation to buy, sell, hold or directly invest in the company or its securities. It should not be assumed that investment decisions made in the future will be profitable or will equal the performance of the securities discussed in this document.

Investments in fixed-income securities are subject to credit and interest rate risks. Bond prices fluctuate inversely to changes in interest rates. Therefore, a general rise in interest rates can result in the decline in the bond's price. Credit risk is the risk that an issuer will default on payments of interest and principal. This risk is higher when investing in high yield bonds, also known as junk bonds, which have lower ratings and are subject to greater volatility. All fixed income investments may be worth less than their original cost upon redemption or maturity.

Although Treasury Inflation-Protected Securities (TIPS) are considered free from credit risk, they are subject to other types of risks. These risks include interest rate risk, which may cause the underlying value of the bond to fluctuate, and deflation risk, which may cause the principal to decline and the securities to underperform traditional Treasury securities. TIPS have special tax consequences, generating phantom income on the "inflation compensation" component of the principal. A holder of TIPS may be required to report this income annually although no income related to "inflation compensation" is received until maturity.

THIS MATERIAL DOES NOT CONSTITUTE AN OFFER OR SOLICITATION IN ANY JURISDICTION WHERE OR TO ANY PERSON TO WHOM IT WOULD BE UNAUTHORIZED OR UNLAWFUL TO DO SO.

Prospective investors should inform themselves as to any applicable legal requirements and taxation and exchange control regulations in the countries of their citizenship, residence or domicile which might be relevant.

This material is provided for informational purposes only and should not be construed as investment advice or an offer or solicitation to buy or sell securities. This material is not intended to be used as a general guide to investing, or as a source of any specific investment recommendations, and makes no implied or express recommendations concerning the manner in which any client's account should or would be handled, as appropriate investment strategies depend upon the client's investment objectives.

Although certain information has been obtained from sources believed to be reliable, we do not guarantee its accuracy, completeness or fairness. We have relied upon and assumed without independent verification, the accuracy and completeness of all information available from public sources.

Past correlations are not indicative of future correlations, which may vary.

Diversification does not protect an investor from market risk and does not ensure a profit.

The currency market affords investors a substantial degree of leverage. This leverage presents the potential for substantial profits but also entails a high degree of risk including the risk that losses may be similarly substantial. Such transactions are considered suitable only for investors who are experienced in transactions of that kind. Currency fluctuations will also affect the value of an investment.

Emerging markets securities may be less liquid and more volatile and are subject to a number of additional risks, including but not limited to currency fluctuations and political instability.

Foreign securities may be more volatile than investments in U.S. securities and will be subject to a number of additional risks, including but not limited to currency fluctuations and political developments.

An investment in real estate securities is subject to greater price volatility and the special risks associated with direct ownership of real estate.

Economic and market forecasts presented herein reflect a series of assumptions and judgments as of the date of this presentation and are subject to change without notice. These forecasts do not take into account the specific investment objectives, restrictions, tax and financial situation or other needs of any specific client. Actual data will vary and may not be reflected here. These forecasts are subject to high levels of uncertainty that may affect actual performance. Accordingly, these forecasts should be viewed

as merely representative of a broad range of possible outcomes. These forecasts are estimated, based on assumptions, and are subject to significant revision and may change materially as economic and market conditions change. Goldman Sachs has no obligation to provide updates or changes to these forecasts. Case studies and examples are for illustrative purposes only.

Past performance does not guarantee future results, which may vary. The value of investments and the income derived from investments will fluctuate and can go down as well as up. A loss of principal may occur.

United Kingdom and European Economic Area (EEA): In the United Kingdom, this material is a financial promotion and has been approved by Goldman Sachs Asset Management International, which is authorized and regulated in the United Kingdom by the Financial Conduct Authority.

Switzerland: For Qualified Investor use only - Not for distribution to general public. This document is provided to you by Goldman Sachs Bank AG, Zürich. Any future contractual relationships will be entered into with affiliates of Goldman Sachs Bank AG, which are domiciled outside of Switzerland. We would like to remind you that foreign (Non-Swiss) legal and regulatory systems may not provide the same level of protection in relation to client confidentiality and data protection as offered to you by Swiss law.

Asia Pacific: Please note that neither Goldman Sachs Asset Management International nor any other entities involved in the Goldman Sachs Asset Management (GSAM) business maintain any licenses, authorizations or registrations in Asia (other than Japan), except that it conducts businesses (subject to applicable local regulations) in and from the following jurisdictions: Hong Kong, Singapore and Malaysia. This material has been issued for use in or from Hong Kong by Goldman Sachs Asset Management (Hong Kong) Limited, in or from Singapore by Goldman Sachs Asset Management (Singapore) Pte. Ltd. (Company Number: 201329851H) and in or from Malaysia by Goldman Sachs (Malaysia) Sdn Berhad (880767W).

DISCLOSURES

Australia: This material is distributed in Australia and New Zealand by Goldman Sachs Asset Management Australia Pty Ltd ABN 41 006 099 681, AFSL 228948 ('GSAMA') and is intended for viewing only by wholesale clients in Australia for the purposes of section 761G of the Corporations Act 2001 (Cth) and to clients who either fall within any or all of the categories of investors set out in section 3(2) or sub-section 5(2CC) of the Securities Act 1978, fall within the definition of a wholesale client for the purposes of the Financial Service Providers (Registration and Dispute Resolution) Act 2008 (FSPA) and the Financial Advisers Act 2008 (FAA), and fall within the definition of a wholesale investor under one of clause 37. clause 38. clause 39 or clause 40 of Schedule 1 of the Financial Markets Conduct Act 2013 (FMCA) of New Zealand (collectively, a "NZ Wholesale Investor"). GSAMA is not a registered financial service provider under the FSPA. GSAMA does not have a place of business in New Zealand. In New Zealand, this document, and any access to it, is intended only for a person who has first satisfied GSAMA that the person is a NZ Wholesale Investor. This document is intended for viewing only by the intended recipient. This document may not be reproduced or distributed to any person in whole or in part without the prior written consent of GSAMA. This information discusses general market activity, industry or sector trends, or other broad based economic, market or political conditions and should not be construed as research or investment advice. The material provided herein is for informational purposes only. This presentation does not constitute an offer or solicitation to any person in any jurisdiction in which such offer or solicitation is not authorized or to any person to whom it would be unlawful to make such offer or solicitation.

Canada: This presentation has been communicated in Canada by GSAM LP, which is registered as a portfolio manager under securities legislation in all provinces of Canada and as a commodity trading manager under the commodity futures legislation of Ontario and as a derivatives adviser under the derivatives legislation of Quebec. GSAM LP is not registered to provide investment advisory or portfolio management services in respect of exchange-traded futures or options contracts in Manitoba and is not offering to provide such investment advisory or portfolio management services in Manitoba by delivery of this material.

Japan: This material has been issued or approved in Japan for the use of professional investors defined in Article 2 paragraph (31) of the Financial Instruments and Exchange Law by Goldman Sachs Asset Management Co., Ltd.

Brazil: These materials are provided at your request and solely for your information, and in no way constitutes an offer, solicitation, advertisement or advice of, or in relation to, any securities, funds, or products by any of Goldman Sachs affiliates in Brazil or in any jurisdiction in which such activity is unlawful or unauthorized, or to any person to whom it is unlawful or unauthorized. This document has not been delivered for registration to the relevant regulators or financial supervisory bodies in Brazil, such as the Brazilian Securities and Exchange Commission (Comissão de Valores Mobiliários – CVM) nor has its content been reviewed or approved by any such regulators or financial supervisory bodies. The securities, funds, or products described in this document have not been registered with the relevant regulators or financial supervisory bodies in Brazil, such as the CVM, nor have been submitted for approval by any such regulators or financial supervisory bodies. The recipient undertakes to keep these materials as well as the information contained herein as confidential and not to circulate them to any third party.

Colombia: Esta presentación no tiene el propósito o el efecto de iniciar, directa o indirectamente, la adquisición de un producto a prestación de un servicio por parte de Goldman Sachs Asset Management a residentes colombianos. Los productos y/o servicios de Goldman Sachs Asset Management no podrán ser ofrecidos ni promocionados en Colombia o a residentes Colombianos a menos que dicha oferta y promoción se lleve a cabo en cumplimiento del Decreto 2555 de 2010 y las otras reglas y regulaciones aplicables en materia de promoción de productos y/o servicios financieros y /o del mercado de valores en Colombia o a residentes colombianos.

Al recibir esta presentación, y en caso que se decida contactar a Goldman Sachs Asset Management, cada destinatario residente en Colombia reconoce y acepta que ha contactado a Goldman Sachs Asset Management por su propia iniciativa y no como resultado de cualquier promoción o publicidad por parte de Goldman Sachs Asset Management o cualquiera de sus agentes o representantes. Los residentes colombianos reconocen que (1) la recepción de esta presentación no constituye una solicitud de los productos y/o servicios de Goldman Sachs Asset Management, y (2) que no están recibiendo ninguna oferta o promoción directa o indirecta de productos y/o servicios financieros y/o del mercado de valores por parte de Goldman Sachs Asset Management.

Esta presentación es estrictamente privada y confidencial, y no podrá ser reproducida o utilizada para cualquier propósito diferente a la evaluación de una inversión potencial en los productos de Goldman Sachs Asset Management o la contratación de sus servicios por parte del destinatario de esta presentación, no podrá ser proporcionada a una persona diferente del destinatario de esta presentación.

Confidentiality

No part of this material may, without GSAM's prior written consent, be (i) copied, photocopied or duplicated in any form, by any means, or (ii) distributed to any person that is not an employee, officer, director, or authorized agent of the recipient.

© 2020 Goldman Sachs. All rights reserved. Date of first use: October 6, 2020. Compliance Code : 217285-OTU-1275238.