

GSAM INSURANCE SURVEY 2019

Cautiously Opportunistic

April 2019

INTRODUCTION

Slowing global growth and the reintroduction of market volatility set the backdrop for this year's GSAM Insurance Asset Management Survey, which reveals heightened credit cycle concerns, significant shifts in perceived risks and capped expectations for returns and the investment opportunity set.

US recession is predicted to be a near-term event but not a 2019 event. This year's title, Cautiously Opportunistic, underscores insurers' approach to selectively taking risk in light of this view. Flat yield expectations are seen as an opportunity to increase duration in portfolios. While insurers intend to reduce overall equity risk, asset allocation preferences indicate a shift into private equity and away from public equities, which are exposed to more volatility. Modest risk-taking in credit is also planned as spreads are expected to remain range bound this year.

The eighth annual survey released by GSAM Insurance Asset Management incorporates the views of 307 Chief Investment Officers (CIOs) and Chief Financial Officers (CFOs) representing over \$13 trillion in global balance sheet assets, which accounts for around half of the global insurance industry.

EXECUTIVE SUMMARY

KFY TAKFAWAYS

- 1 Insurers believe we are in the later stages of the credit cycle but do not feel a US recession is imminent.
- 2 | Concerns around rising interest rates that dominated past surveys have vanished as insurance investors are most concerned with credit quality deterioration in their portfolios.
- 3 | With low global yields, insurers continue to express interest in allocating to higher returning, less liquid asset classes like private equity, infrastructure debt and middle market loans.

FACTS AT A **GLANCE**

62% expect the 10-year US Treasury yield to remain in the 2.5–3.0% range by year-end, a break from previous results that had an 27% are concerned about from last year's 74%. Deflation concern is little

62% include Environmental, Social and Governance (ESG) as one of several investment considerations, although the uptake is meaningfully higher in Europe and Asia Pacific.

56% invest in ETFs. Fixed income ETFs are most often used to manage short-term tactical exposures or achieve operational efficiency.

46% invest in insurtech, with Asia Pacific as an outsized contributor at 68%. Improving operational efficiency is the most common draw.

GSAM INSURANCE SURVEY BACKGROUND

Market Environment

In 2018, sharp bouts of volatility in financial markets in February and the fourth quarter bookended a year that produced generally positive economic data, particularly from the US. The uncertainty created by protectionist policies and nationalist movements across developed economies, including the ongoing US-China trade conflict and Brexit negotiations, exacerbated market movements and weighed on investor confidence.

Central bank policy adjustments in early 2019 have had significant implications for investors with the US Federal Reserve ("Fed") pivoting from steady quarterly rate hikes in 2018 to "on hold" and the European Central Bank (ECB) lowering growth and inflation forecasts while extending stimulus. Investors sharpened their focus on the health of China's economy and its contribution to global growth with the People's Bank of China (PBOC) enacting stimulus of its own. Together, these stabilizing actions supported a notable rally in equity and fixed income markets at the start of this year.

Insurance Operating and Regulatory Environment

Low interest rates throughout Asia Pacific and Europe remain a critical challenge for insurers. Following recent central bank policy shifts, global yields have edged lower.

Life insurers continue to adapt to the "lower for longer" yield environment that has challenged guaranteed rate and long-term products. Many have exited non-core businesses or consolidated in an attempt to gain scale.

Strong capital positions and ample liquidity enabled property and casualty (P&C) writers and non-life reinsurers to withstand 2018 catastrophe losses that were driven by another active Atlantic hurricane season and the most destructive California wildfire season on record. After three consecutive years of high catastrophe activity, policy rates are poised to, but have yet to, meaningfully reprice.

M&A continues to be a focal point in the insurance industry as more capital enters from reinsurance vehicles, private equity and alternative asset managers. Large underwriters are also investigating tie-ups and bolt-on acquisitions to expand and diversify. Large and small insurers are increasingly exploring the world of insurtech to improve operational efficiency and gain competitive advantages.

Changes to Risk-Based Capital (RBC) calibration and the accounting treatment of long duration contracts and financial instruments are top of mind industry developments.

Summary of Survey Respondents

GSAM Insurance Asset Management continued its partnership with KRC Research, an independent research provider, to conduct its eighth annual global insurance investment survey. The survey provides valuable insights from CIOs and CFOs regarding the macroeconomic outlook, return expectations, asset allocation decisions, portfolio construction and industry themes.

We received responses from 251 CIOs and senior investment professionals, 35 CFOs and senior finance managers and 21 individuals who serve as both the CIO and CFO. This year, our survey included insurance companies that invest over \$13 trillion in balance sheet assets, which represents around half of the balance sheet assets for the global insurance sector. The participating companies represent a broad cross section of the industry in terms of size, line of business and geography. The table below summarizes the profile of this year's respondents.

Participants of the 2019 Insurance Survey

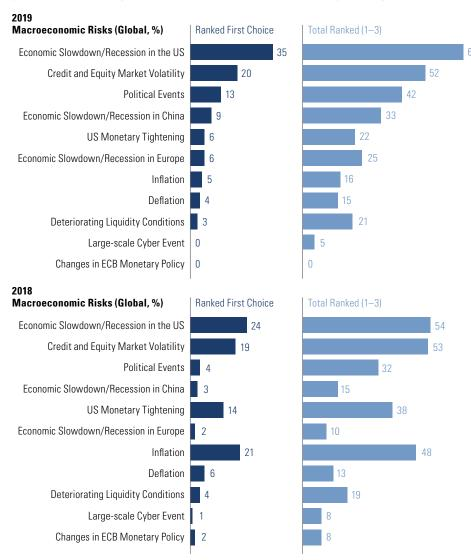
Туре	CIO	CFO	Both	Total
P&C / Non-Life	83	18	8	109
Life	109	10	8	127
Multi-Line	30	1	1	32
Health	17	4	3	24
Reinsurance	10	1	0	11
Captive	2	1	1	4
Total	251	35	21	307



GLOBAL MACROECONOMIC CLIMATE

Economic slowdown in the US and market volatility are insurance investors' top concerns for 2019.

Which of the following issues poses the greatest macroeconomic risk to your investment portfolio? Please select and rank your top three.

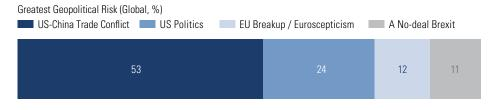


Risks of inflation and US monetary tightening fell materially while concerns around China's economy rose.

Regionally, those surveyed in the Americas and Asia Pacific ranked a US slowdown as the greatest 2019 concern.

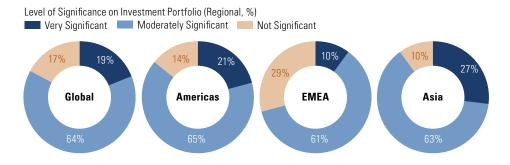
In Europe, the top macroeconomic concern this year was political events, followed by economic slowdown in Europe and the US.

Which of the following poses the greatest geopolitical risk to your investment portfolio over the next 12 months?



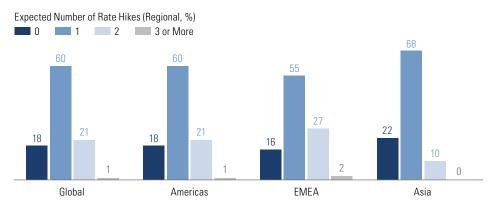
Year-over-year, 10% more respondents ranked political events as a top three macro risk. Regional consensus formed around the US-China trade conflict as the greatest risk to investment portfolios over the next 12 months.

How significant is the impact of potential future Federal Reserve interest rate hikes on your investment portfolio over the next 12 months?



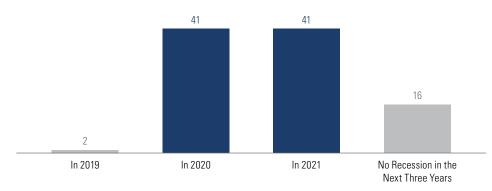
Concerns around monetary tightening have faded.

How many hikes do you expect from the Federal Reserve in 2019?



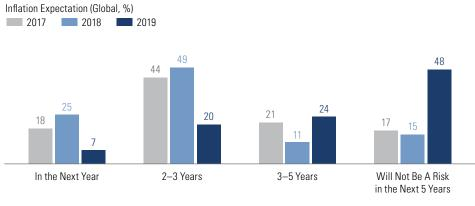
Do you think the US economy will enter a recession in the next three years?



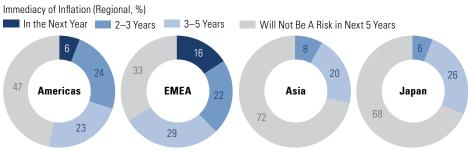


Respondents are divided on a US recession occurring in 2020 or 2021. The disagreement surrounding recession timing is consistent across regions.

When do you expect inflation to be a concern in your domestic market?

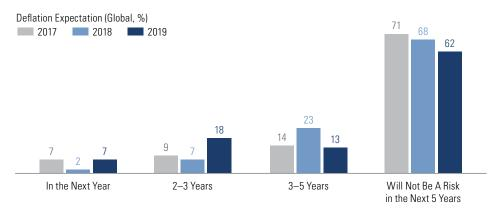


Last year, inflation risk was a concern within three years for three-quarters of respondents. This year's results show a significant reversal with only 27% of insurers concerned about inflation in the next three years.

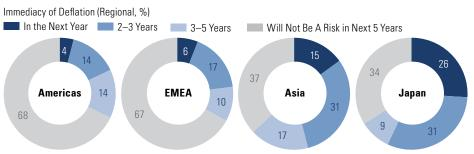


The year-over-year drop in inflation risk is supported by recent economic data showing lower inflation prints in the US and Europe.

When do you expect deflation to be a concern in your domestic market?



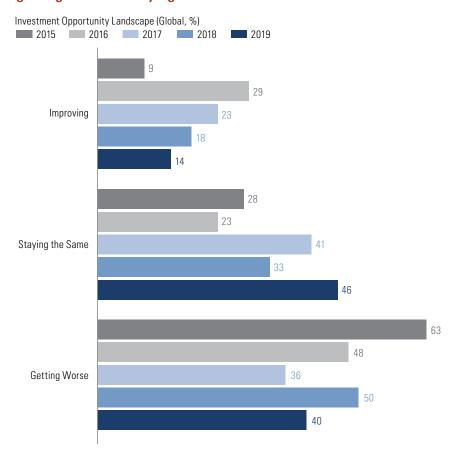
While inflation concerns have receded, deflation concerns have not materially risen.



INVESTMENT OPPORTUNITIES

Insurers are divided on whether the investment opportunity set is stagnant or deteriorating but largely agree that it is not improving.

Overall, do you feel that investment opportunities are improving, getting worse or staying the same?



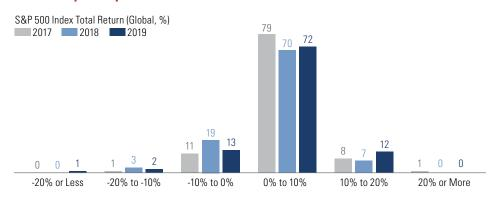
This year's results indicate that respondents are the least optimistic they've been since 2015. While they may believe upside is limited, pessimism of 40% is below the five-year average of 47%.

Staying the same is the status quo.

MARKET OUTLOOK

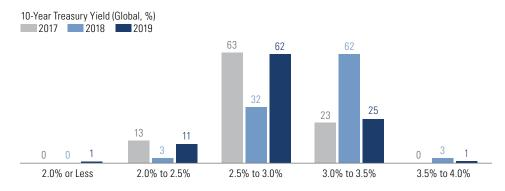
Lower yields, modest equity returns and late stage credit cycle views form insurers' 2019 market outlook.

What do you expect the 2019 total return will be for the S&P 500 Index?



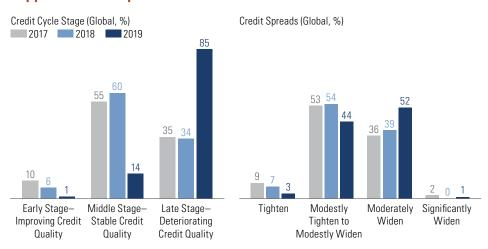
For the third consecutive year, insurers expect modest positive returns for the S&P 500 Index.

Where do you expect the 10-year US Treasury yield will be at **year-end 2019?**



With the potential that we may have seen peak yields during this cycle, the majority of insurers believe the 10-year US Treasury will yield between 2.5% and 3.0% at year-end 2019, demonstrating a retracing to 2017 predictions.

Where do you think we are in the credit cycle? What do you think will happen to credit spreads in 2019?



In a marked change from the past two years, 85% of insurance investors now believe we are in the late stage of the credit cycle. Spread expectations have shifted towards moderately widen.

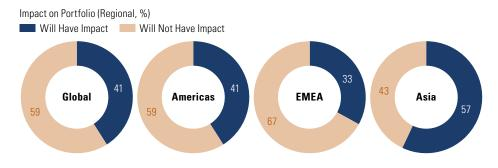
Do you believe liquidity conditions are deteriorating?

Deterioration of Liquidity Conditions (Global, %)



54% of respondents believe that liquidity conditions are deteriorating.

If yes, do you think deteriorating liquidity conditions will have a significant impact on your investment portfolio?



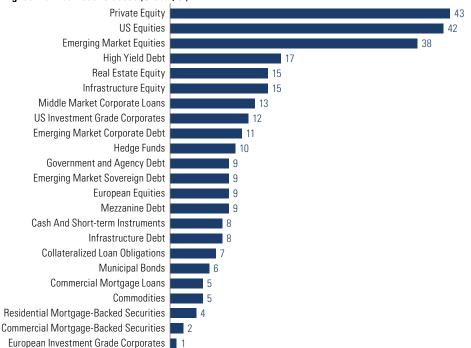
Of those who believe liquidity conditions are deteriorating, most believe the impact on their portfolio will be limited. Asia Pacific is a regional outlier.

RETURN EXPECTATIONS

Insurance investors continue to expect equities and private assets to broadly outperform public credit.

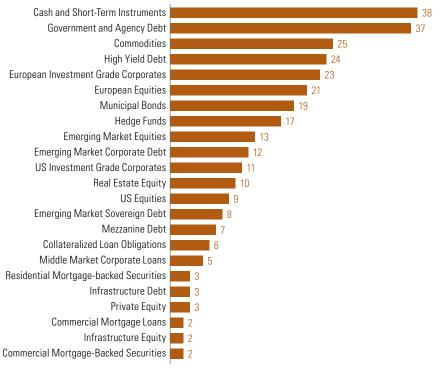
Please rank the three asset classes that you expect to deliver highest/lowest total returns in the next 12 months.

Highest Ranked Asset Classes (Global, %)



Similar to last year and by a wide margin, insurers expect equities to be the top performing asset class. Private equity, US equities and emerging market equities maintained top rankings.

Lowest Ranked Asset Classes (Global, %)

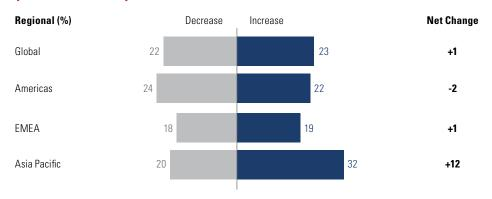


High yield debt represents the greatest disagreement among respondents with 24% expecting the asset class to be one of the lowest returning and 17% predicting it as one of the highest returning.

PORTFOLIO CONSTRUCTION

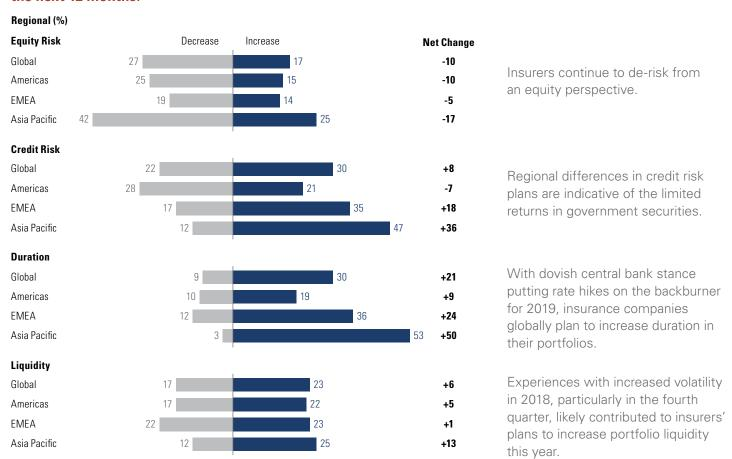
Plans for risk-taking in 2019 vary widely across regions, while credit quality deterioration is perceived as the top portfolio risk.

Are you planning to increase, decrease or maintain the overall risk in your investment portfolio in the next 12 months?

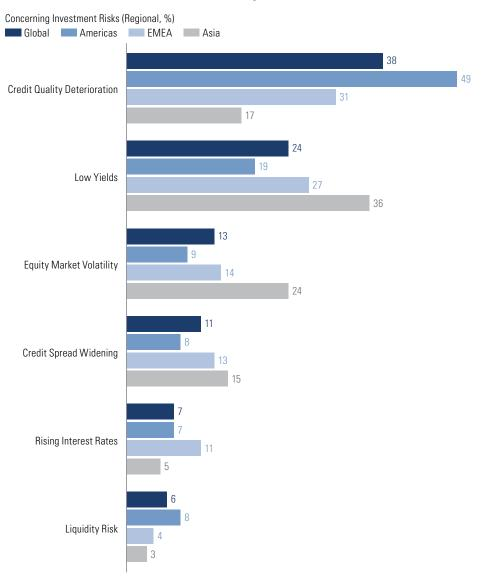


From a global perspective, risk appetite was little changed yearover-year and remains well below the survey's historical average of +15%. While appetite may appear risk neutral from a global lens, a regional disparity exists with Asia Pacific insurers planning to increase overall risk substantially more than their American and European counterparts.

Are you planning to increase, decrease or maintain the equity risk, credit risk, liquidity and duration in your investment portfolio in the next 12 months?



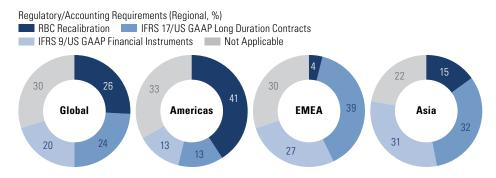
Please select the investment risk that you are most concerned about.



In a pronounced reversal from last year when rising interest rates were cited as the greatest risk to insurers' investment portfolios at 30%, concern around rising rates was among the least prevalent in 2019.

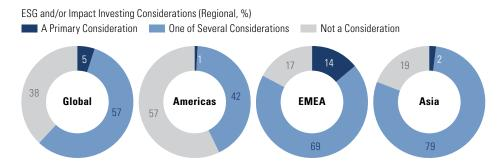
Taking its place, survey respondents expressed concern over credit quality deterioration. This risk is particularly notable in the Americas.

What developing regulatory/accounting requirements do you expect to have the most significant impact on your investment strategy?



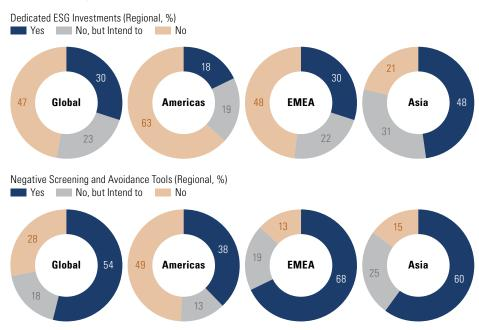
The dispersion of these results is representative of the unique challenges faced by insurers operating in different markets amid evolving regulatory and accounting regimes.

To what extent is Environmental, Social and Governance (ESG) and/or impact investing an investment consideration?



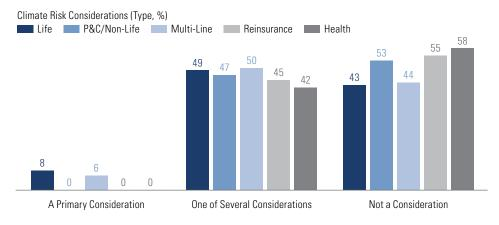
Consistent with previous years, ESG is more often an investment consideration in Europe and Asia Pacific than in the Americas.

Do you apply the following ESG considerations in your investment portfolio?



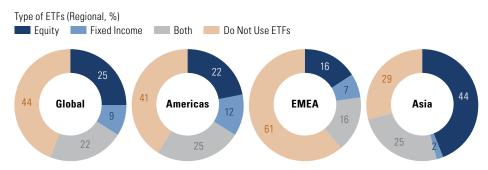
Of those insurers who consider ESG in the investment process, dedicated investment sleeves are most utilized in Asia Pacific, while negative screening and avoidance tools have been adopted across regions, led by Europe.

To what extent is climate risk a consideration in your investment process?



Few global respondents deem climate risk a primary consideration. P&C, Reinsurance and Health companies, perhaps most exposed to climate risk in underwriting, least consider it in the investment process.

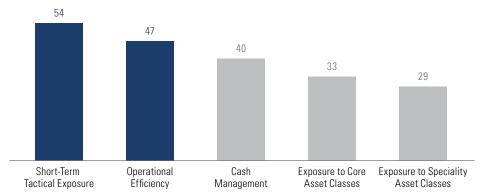
Do you use ETFs?



Most insurers use ETFs as a portion of their equity and/or fixed income allocations. This is particularly true in Asia Pacific, where 71% of respondents reported ETF use.

What role do fixed income ETFs play in your investment process? Please select all that apply.

Role of Fixed Income ETFs (Global, %)

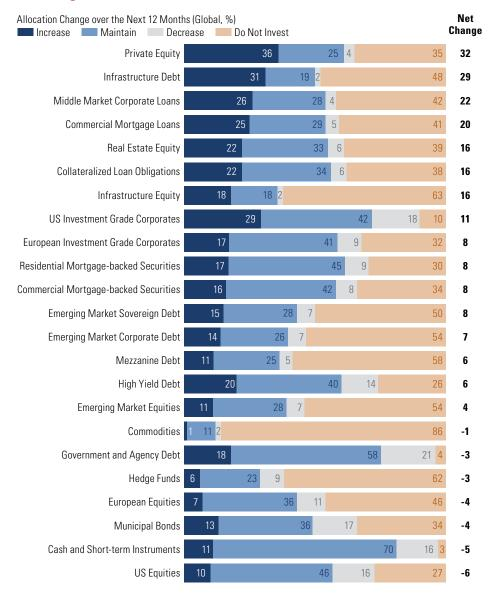


For those insurers who invest in fixed income ETFs, they most commonly use the allocations for short-term tactical exposure and/or operational efficiency.

ALLOCATION PREFERENCES

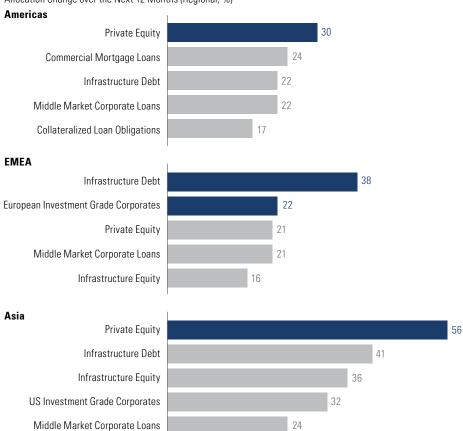
Insurers continue to express interest in allocating to higher returning, less liquid asset classes like private equity, infrastructure debt and middle market loans.

Are you planning to increase, decrease or maintain your allocation to the following asset classes in the next 12 months?



For the fourth consecutive year, insurers plan to increase their allocation to US investment grade corporates. They also plan to add to high yield debt after seeking to reduce allocations in 2018. Respondents intend to decrease holdings of US equities and municipal bonds. European equities have also fallen out of favor, and hedge fund investments continue to be deprioritized by insurance investors.





There remains a strong interest in equities and broadly defined private credit on a global level. In the Americas, private equity remained the top allocation change, perhaps a reflection of the available market opportunity.

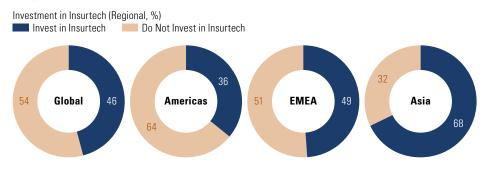
European insurers identified domestic investment grade corporates and infrastructure equity as new top five priorities in 2019, effectively replacing commercial mortgage loans and European equities from the 2018 survey.

Asia Pacific insurers' plans to allocate to private equity increased from 46% in 2018 to 56% in 2019.

INDUSTRY THEMES

Insurers are exploring emerging technologies that have implications for the investment portfolio and company operations.

Do you invest in insurtech?



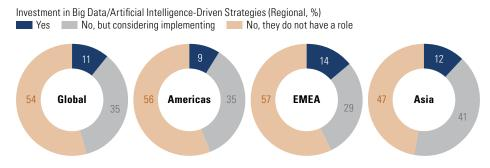
For a new look into industry disruption, the 2019 survey inquired about insurtech. Around half of survey respondents invest in insurtech, with Asia Pacific as an outsized contributor.

If yes, which of the following factors do you most strongly consider when evaluating investments in insurtech?



For those insurers who pursue insurtech investments, operational efficiency is the most common motivation among several cited.

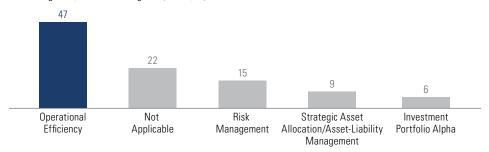
Do big data/artificial intelligence-driven (AI) investment strategies have a role in your investment portfolio?



Roughly half of insurers feel that big data and AI investment strategies have a potential role in the portfolio.

What aspect of big data/Al has the greatest potential to improve your company?



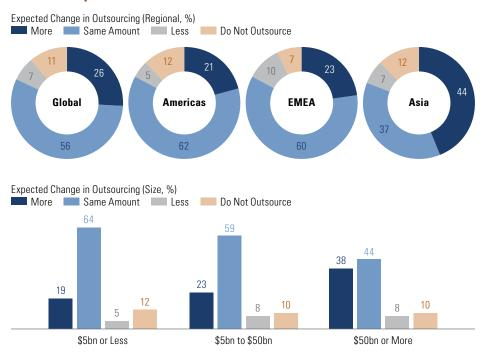


Similar to the motivation behind the pursuit of insurtech investments. participants indicated that big data and AI have the greatest potential to improve operational efficiency.

OUTSOURCING

Respondents plan to outsource around the same amount in 2019. Asia Pacific insurers plan the largest increase in outsourcing.

Do you anticipate outsourcing more, the same amount or less of your investment portfolio in the next 12 months?



Which of the following asset classes are you considering outsourcing to a third-party asset manager in the next 12 months?



Insurers are most often considering third-party managers for the management of private equity, US investment grade corporates and opportunistic credit. In Asia Pacific, two-thirds of respondents anticipate outsourcing management of private equity, up 22% year-over-year.

DISCLOSURES

Views expressed discussed are those of survey respondents, compiled by GSAM as of February 26, 2019.

2019 survey results as of February 26, 2019. 2018 survey results as of February 28, 2018. 2017 survey results as of February 22, 2017. 2016 survey information as of February 24, 2016. 2015 survey results as of February 25, 2015. 2014 survey results as of March 6, 2014. 2013 survey results as of March 5, 2013. 2012 survey results as of May 24, 2012.

This material is provided for educational purposes only and should not be construed as investment advice or an offer or solicitation to buy or sell securities. This material is provided at your request for informational purposes only. It is not an offer or solicitation to buy or sell any securities.

Views and opinions expressed are for informational purposes only and do not constitute a recommendation by GSAM to buy, sell, or hold any security. Views and opinions are current as of the date of this presentation and may be subject to change, they should not be construed as investment advice.

Economic and market forecasts presented herein reflect a series of assumptions and judgments as of the date of this presentation and are subject to change without notice. These forecasts do not take into account the specific investment objectives, restrictions, tax and financial situation or other needs of any specific client. Actual data will vary and may not be reflected here. These forecasts are subject to high levels of uncertainty that may affect actual performance. Accordingly, these forecasts should be viewed as merely representative of a broad range of possible outcomes. These forecasts are estimated, based on assumptions, and are subject to significant revision and may change materially as economic and market conditions change. Goldman Sachs has no obligation to provide updates or changes to these forecasts. Case studies and examples are for illustrative purposes only.

This information discusses general market activity, industry or sector trends, or other broad-based economic, market or political conditions and should not be construed as research or investment advice. This material has been prepared by GSAM and is not financial research nor a product of Goldman Sachs Global Investment Research (GIR). It was not prepared in compliance with applicable provisions of law designed to promote the independence of financial analysis and is not subject to a prohibition on trading following the distribution of financial research. The views and opinions expressed may differ from those of Goldman Sachs Global Investment Research or other departments or divisions of Goldman Sachs and its affiliates. Investors are urged to consult with their financial advisors before buying or selling any securities. This information may not be current and GSAM has no obligation to provide any updates or changes.

THIS MATERIAL DOES NOT CONSTITUTE AN OFFER OR SOLICITATION IN ANY JURISDICTION WHERE OR TO ANY PERSON TO WHOM IT WOULD BE UNAUTHORIZED OR UNLAWFUL TO DO SO. Prospective investors should inform themselves as to any applicable legal requirements and taxation and exchange control regulations in the countries of their citizenship, residence or domicile which might be relevant.

GSAM does not provide legal, tax or accounting advice and therefore expresses no view as to the legal, tax or accounting treatment of the information described herein or any related transaction, nor are we providing any assurance as to the adequacy or appropriateness of this information or our procedures for your purposes. This material is not a substitute for the professional advice or services of your own financial, tax, accounting and legal advisors.

Environmental, Social, and Governance ("ESG") strategies may take risks or eliminate exposures found in other strategies or broad market benchmarks that may cause performance to diverge from the performance of these other strategies or market benchmarks. ESG strategies will be subject to the risks associated with their underlying investments' asset classes. Further, the demand within certain markets or sectors that an ESG strategy targets may not develop as forecasted or may develop more slowly than anticipated.

Although certain information has been obtained from sources believed to be reliable, we do not guarantee its accuracy, completeness or fairness. We have relied upon and assumed without independent verification, the accuracy and completeness of all information available from public sources.

United Kingdom and European Economic Area (EEA): In the United Kingdom, this material is a financial promotion and has been approved by Goldman Sachs Asset Management International, which is authorized and regulated in the United Kingdom by the Financial Conduct Authority.

Switzerland: For Qualified Investor use only - Not for distribution to general public. This document is provided to you by Goldman Sachs Bank AG, Zürich. Any future contractual relationships will be entered into with affiliates of Goldman Sachs Bank AG, which are domiciled outside of Switzerland. We would like to remind you that foreign (Non-Swiss) legal and regulatory systems may not provide the same level of protection in relation to client confidentiality and data protection as offered to you by Swiss law.

Colombia: Esta presentación no tiene el propósito o el efecto de iniciar, directa o indirectamente, la adquisición de un producto a prestación de un servicio por parte de Goldman Sachs Asset Management a residentes colombianos. Los productos y/o servicios de Goldman Sachs Asset Management no podrán ser ofrecidos ni promocionados en Colombia o a residentes Colombianos a menos que dicha oferta y promoción se lleve a cabo en cumplimiento del Decreto 2555 de 2010 y las otras reglas y regulaciones aplicables en materia de promoción de productos y/o servicios financieros y /o del mercado de valores en Colombia o a residentes colombianos.

Al recibir esta presentación, y en caso que se decida contactar a Goldman Sachs Asset Management, cada destinatario residente en Colombia reconoce y acepta que ha contactado a Goldman Sachs Asset Management por su propia iniciativa y no como resultado de cualquier promoción o publicidad por parte de Goldman Sachs Asset Management o cualquiera de sus agentes o representantes. Los residentes colombianos reconocen que (1) la recepción de esta presentación no constituye una solicitud de los productos y/o servicios de Goldman Sachs Asset Management, y (2) que no están recibiendo ninguna oferta o promoción directa o indirecta de productos y/o servicios financieros y/o del mercado de valores por parte de Goldman Sachs Asset Management.

Esta presentación es estrictamente privada y confidencial, y no podrá ser reproducida o utilizada para cualquier propósito diferente a la evaluación de una inversión potencial en los productos de Goldman Sachs Asset Management o la contratación de sus servicios por parte del destinatario de esta presentación, no podrá ser proporcionada a una persona diferente del destinatario de esta presentación.

Canada: This presentation has been communicated in Canada by GSAM LP, which is registered as a portfolio manager under securities legislation in all provinces of Canada and as a commodity trading manager under the commodity futures legislation of Ontario and as a derivatives adviser under the derivatives legislation of Quebec. GSAM LP is not registered to provide investment advisory or portfolio management services in respect of exchange-traded futures or options contracts in Manitoba and is not offering to provide such investment advisory or portfolio management services in Manitoba by delivery of this material.

Japan: This material has been issued or approved in Japan for the use of professional investors defined in Article 2 paragraph (31) of the Financial Instruments and Exchange Law by Goldman Sachs Asset Management Co., Ltd.

Asia Pacific: Please note that neither Goldman Sachs Asset Management International nor any other entities involved in the Goldman Sachs Asset Management (GSAM) business maintain any licenses, authorizations or registrations in Asia (other than Japan), except that it conducts businesses (subject to applicable local regulations) in and from the following jurisdictions: Hong Kong, Singapore and Malaysia. This material has been issued for use in or from Hong Kong by Goldman Sachs Asset Management (Hong Kong) Limited, in or from Singapore by Goldman Sachs Asset Management (Singapore) Pte. Ltd. (Company Number: 201329851H) and in or from Malaysia by Goldman Sachs (Malaysia) Sdn Berhad (880767W).

Australia: This material is distributed in Australia and New Zealand by Goldman Sachs Asset Management Australia Pty Ltd ABN 41 006 099 681, AFSL 228948 ('GSAMA') and is intended for viewing only by wholesale clients in Australia for the purposes of section 761G of the Corporations Act 2001 (Cth) and to clients who either fall within any or all of the categories of investors set out in section 3(2) or sub-section 5(2CC) of the Securities Act 1978, fall within the definition of a wholesale client for the purposes of the Financial Service Providers (Registration and Dispute Resolution) Act 2008 (FSPA) and the Financial Advisers Act 2008 (FAA), and fall within the definition of a wholesale investor under one of clause 37, clause 39 or clause 40 of Schedule 1 of the Financial Markets Conduct Act 2013 (FMCA) of New Zealand (collectively, a "NZ Wholesale Investor"). GSAMA is not a registered financial service provider under the FSPA. GSAMA does not have a place of business in New Zealand. In New Zealand, this document, and any access to it, is intended only for a person who has first satisfied GSAMA that the person is a NZ Wholesale Investor. This document is intended for viewing only by the intended recipient. This document may not be reproduced or distributed to any person in whole or in part without the prior written consent of GSAMA. This information discusses general market activity, industry or sector trends, or other broad based economic, market or political conditions and should not be construed as research or investment advice. The material provided herein is for informational purposes only. This presentation does not constitute an offer or solicitation to any person in any jurisdiction in which such offer or solicitation is not authorized or to any person to whom it would be unlawful to make such offer or solicitation.

South Africa: Goldman Sachs Asset Management International is authorized by the Financial Services Board of South Africa as a financial services provider.

China: Please note that neither Goldman Sachs Asset Management (Hong Kong) Limited nor any other entities involved in the Goldman Sachs Asset Management (GSAM) business maintain any licenses, authorisations or registrations in the People's Republic of China ("PRC") nor are any of the GSAM funds registered in the PRC.

Korea: No Goldman Sachs entity, other than Goldman Sachs Asset Management (Hong Kong) Limited and Goldman Sachs Asset Management International, is currently licensed to provide cross border discretionary investment management services and cross border advisory services to clients in Korea and nothing in this material should be construed as an offer to provide such services except as otherwise permitted under relevant laws and regulations.

Confidentiality

No part of this material may, without GSAM's prior written consent, be (i) copied, photocopied or duplicated in any form, by any means, or (ii) distributed to any person that is not an employee, officer, director, or authorized agent of the recipient.

© 2019 Goldman Sachs. All rights reserved. 163881-0TU-959756.

